

CALL FOR APPLICATIONS

ENGINEERING SCIENCES A.Y. 2024/2025

STEP BY STEP GUIDE DELPHI PORTAL

Dear Applicant,

Thank you for your interest in Engineering Sciences.

Please find in the following pages a step-by-step guide to support you in your application journey via Delphi.

Take your time to read each step carefully and make sure all the information provided is accurate.

We advise you to fill in and submit your application personally and to keep your credentials safe.

Due to the extreme high number of applications received, incomplete or incorrect applications will be deleted automatically without any further notice. So please make sure you double check your application before submitting it.

We hope you find this guide helpful and we look forward to receiving your application!

Best wishes, The Chairperson of the B.Sc in Engineering Sciences



Homepage Teacher Section Student Section 💷 😹 Delphi

AREA STUDENTI



STEP 1 of 32:

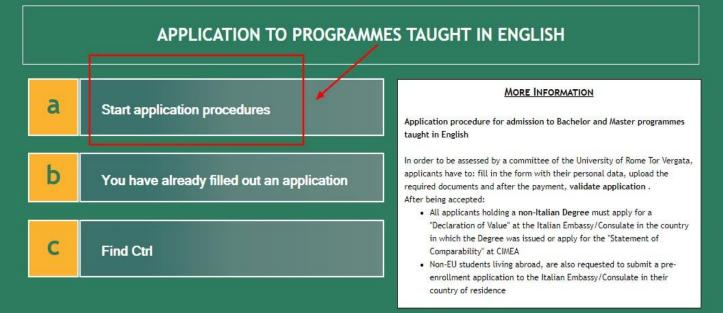
 Go to Delphi via the link below:
 <u>https://delphi.uniroma2.it/</u> totem/jsp/homeStudenti.js
 p?language=EN

Click on section 1
 Application to
 programmes taught in
 English



Homepage Teacher Section Student Section 💷 🚟 Delphi

AREA STUDENTI



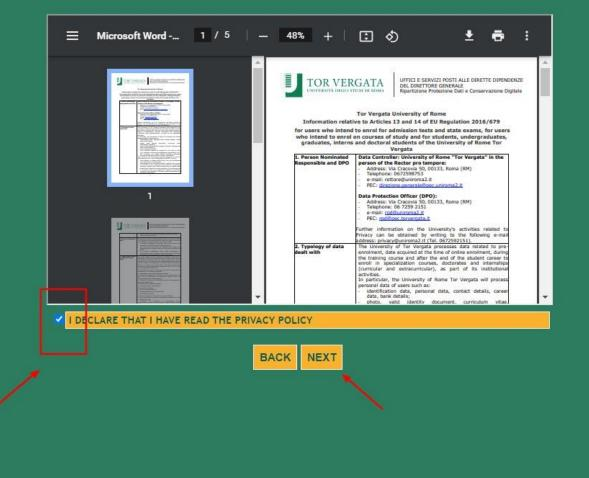
STEP 2 of 32 :

Click on section A
 Start application
 procedures



Homepage Teacher Section Student Section 💵 🚟 Delphi

AREA STUDENTI



STEP 3 of 32 :

Read the Privacy Policy

Agree to the Policy by ticking the box on the left hand side



LOGOUT

Delphi Versione: test

AREA STUDENTI

APPLICATION TO PROGRAMMES TAUGHT IN ENGLISH: SELECT FACULTY

	FACULTY OF ECONOMICS	0
	FACULTY OF LAW	•
	FACULTY OF ENGINEERING	0
1	FACULTY OF ARTS AND PHILOSOPHY	•
	FACULTY OF MEDICINE AND SURGERY	0
	FACULTY OF MATHEMATICAL, PHYSICS AND NATURAL SCIENCES	۰



STEP 4 of 32 :

Select the Faculty of Engineering








STEP 5 of 32 :

Select the Procedure that applies to you





STEP 6 of 32 :

Select the option that applies to you



PLEASE READ THIS INFORMATION EXTREMELY CAREFULLY

UNIVERSITÀ DEGLI STUDI DI ROMA TOR VERGATA

AREA STUDENTI

Delphi Versione: 17.7

APPLICATION TO PROGRAMMES TAUGHT IN ENGLISH: PERSONAL INFORMATION REGISTRATION

K73 - ENGINEERING SCIENCES BACHELOR'S DEGREE

Please make sure you check ALL mandatory documents listed in the Call for Applications before uploading your documents. Your documents MUST be in the format and MUST be named as indicated in the Call for Applications. Any minor discrepancies will affect your application. Please read the Call for Applications at the following link: https://engineering-sciences.uniroma2.it/how-to-apply/

NAME: *	
SURNAME: *	
SEX: *	×
CITIZENSHIP: *	

Fields marked with * are mandatory.

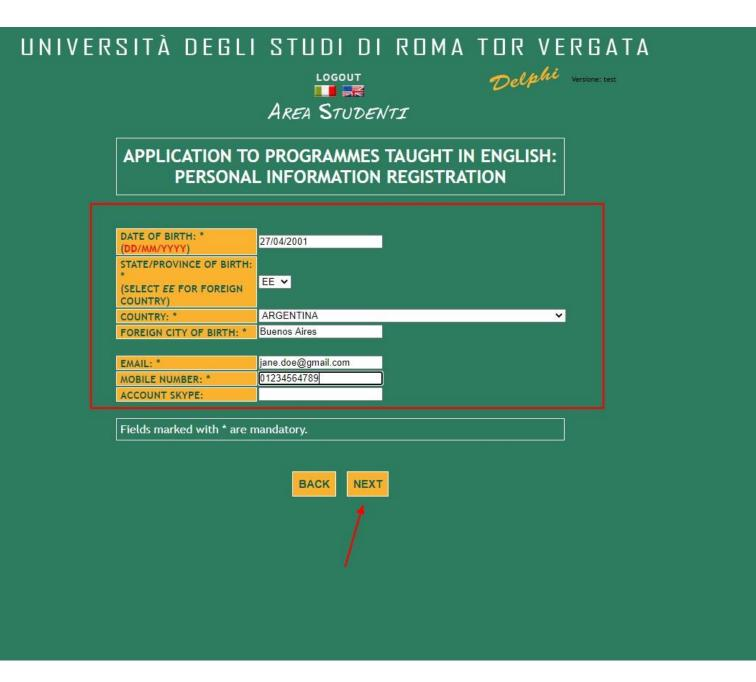


STEP 7 of 32 :

Fill in with your personal details

DOUBLE CHECK the spelling of your name and surname





STEP 8 of 32 :

Fill in with your personal details

DOUBLE CHECK your date of birth

MAKE SURE the email address is valid and that you have regular access to it



UNIVERSITÀ DEGLI STUDI DI ROMA TOR VERGATA Delphi Versione: test LOGOUT

AREA STUDENTI

APPLICATION TO PROGRAMMES TAUGHT IN ENGLISH: PERSONAL INFORMATION REGISTRATION

PERM	ANENT RESIDENCE
ADDRESS: * (PLEASE INCLUDE STREET, SQUARE,)	CALLE LEON DE IRAETA 2
STATE/PROVINCE: * (SELECT EE FOR FOREIGN COUNTRY)	EE 🗸
COUNTRY: *	ARGENTINA 🗸
FOREIGN CITY *	Buenos Aires
ZIP CODE: *	25896
TELEPHONE NUMBER:	

Fields marked with * are mandatory.

BACK NEXT

STEP 9 of 32 :

Fill in with your personal details

DOUBLE CHECK your spellings





STEP 10 of 32 :

Should this apply to you, please select accordingly

Should this not apply to you, leave the spaces blank





AREA STUDENTI

APPLICATION TO PROGRAMMES TAUGHT IN ENGLISH:

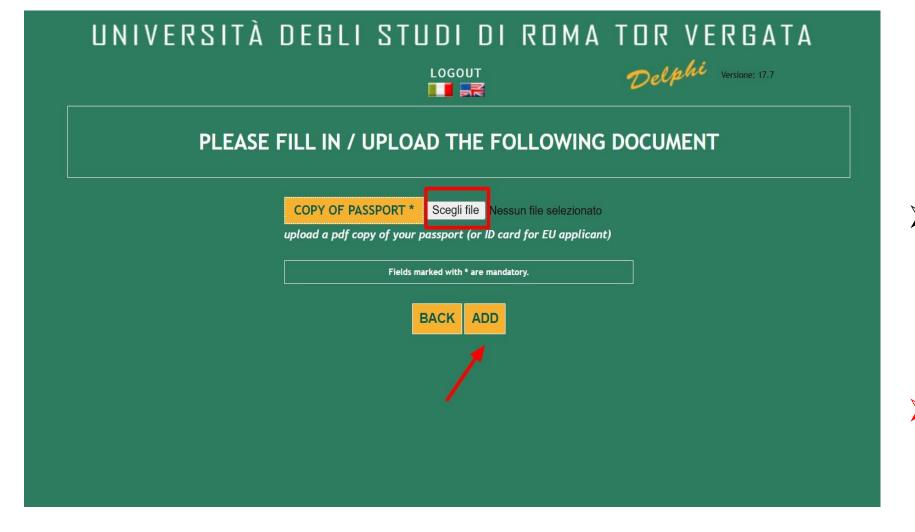




Click Enter to upload your documents

REMEMBER, you must use the format given in the Call for Applications. Personal and School Profiles sent with other formats will be ignored





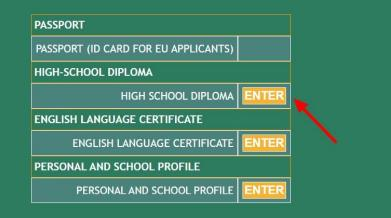
STEP 12 of 32 :

Click on Scegli file to upload your document in PDF format

MAKE SURE YOUR PHOTO IS CLEARLY VISIBLE AND YOUR PERSONAL DATA AS WELL

LOGOUT AREA STUDENTI Delphi Versione: 17.7

APPLICATION TO PROGRAMMES TAUGHT IN ENGLISH:



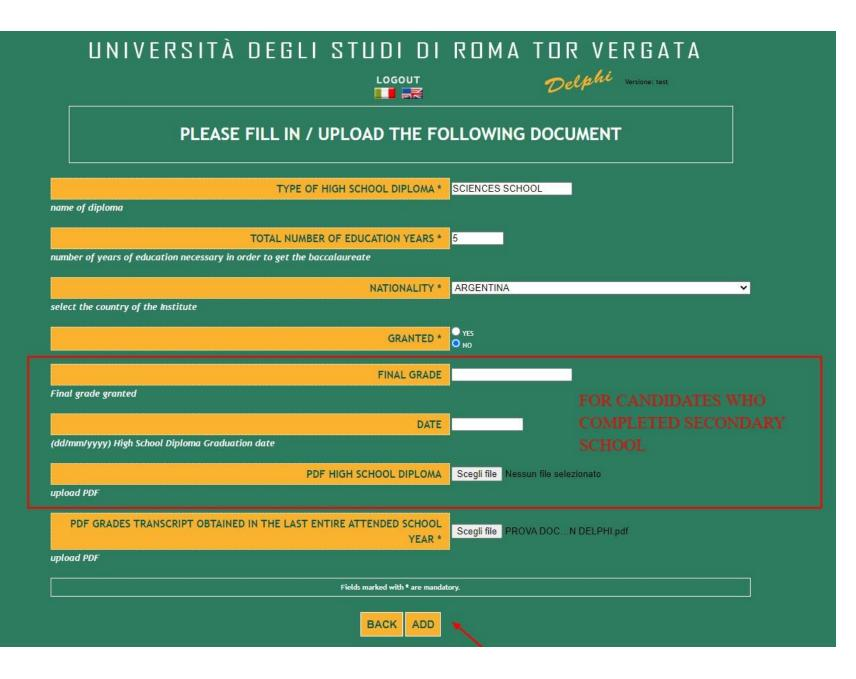
Student Reco	rd:
PASSPORT (ID CARD FOR	
Copy of passport	
TEST DOCUMENT.pdf	DELETE



STEP 13 of 32 :

 Click Enter to upload your High School
 Diploma or most recent School
 Transcript





STEP 14 of 32 :

Fill in all mandatory sections

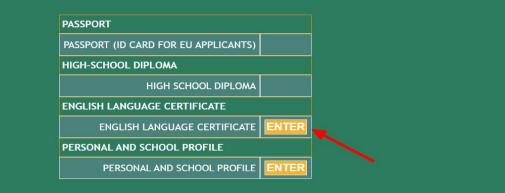
Click Add



LOGOUT AREA STUDENTI



APPLICATION TO PROGRAMMES TAUGHT IN ENGLISH:



				Stude	ent Re	cord:		
		P	ASSPORT	and the second se		R EU APPLICAN	TS)	
			Сору	of passpor				
			TEST DO	DCUMENT.	odf	DELETE		
					HOOL	DIPLOMA		
Type of High School Diploma	Total number of education years	Nationality	Granted	Final grade	Date	PDF High School Diploma	PDF Grades transcript obtained in the last entire attended school year	
science school	15	ARGENTINA	NO				TEST DOCUMENT.pdf	DELETE

BACK NEXT

STEP 15 of 32 :

Click Enter to upload
 your English
 Language Certificate



LOGOUT

Delphi Versione: test

PLEASE FILL IN / UPLOAD THE FOLLOWING DOCUMENT

me of certification of knowled	
	ige of English (ex. IELFS, TOEFL, etc.)
DATE *	26/06/2019
te of issuance of certification	
COPY OF CERTIFICATION *	Scegli file PROVA DOC N DELPHI.pdf
load a pdf copy of certificatio	n of knowledge of English

STEP 16 of 32 :

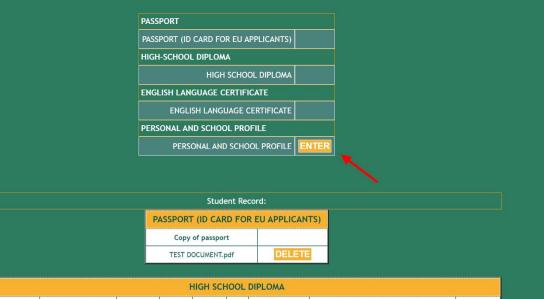
- Fill in the fields required
- Click on Scegli file to upload your Language Certificate in PDF format

Click Add



LOGOUT AREA STUDENTI

APPLICATION TO PROGRAMMES TAUGHT IN ENGLISH:

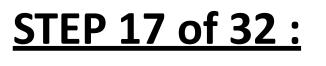


				non sei	ICOL	DIFLOMA		
Type of High School Diploma	Total number of education years	Nationality	Granted	Final grade	Date	PDF High School Diploma	PDF Grades transcript obtained in the last entire attended school year	
science school	15	ARGENTINA	NO				TEST DOCUMENT.pdf	DELETE

ENGLISH LANGUAGE CERTIFICATE									
Certificate name	Date	Copy of certification							
ielts	23/08/2022	TEST DOCUMENT.pdf	DELETE						

NEXT

BACK

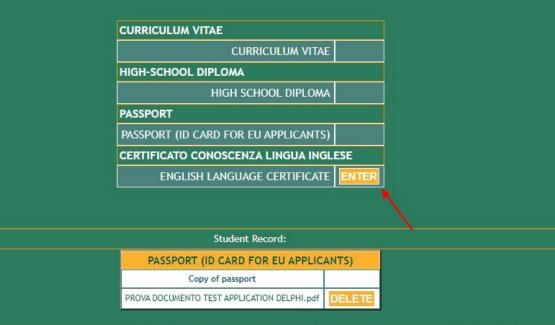


 Click Enter to upload your Personal and School Profile document



LOGOUT AREA STUDENTI Delphi Versione: test

APPLICATION TO PROGRAMMES TAUGHT IN ENGLISH:



HIGH SCHOOL DIPLOMA									
Type of High School Diploma	Total number of education years	Nationality	Granted	Final grade	Date	PDF High School Diploma	PDF Grades transcript obtained in the last entire attended school year		
SCIENCES SCHOOL	12	ARGENTINA	NO				PROVA DOCUMENTO TEST APPLICATION DELPHI.pdf	DELETE	

STEP 17 of 32 :

Click Enter to upload your Language Certificate



LOGOUT AREA STUDENTI

APPLICATION TO PROGRAMMES TAUGHT IN ENGLISH:



Student Record:	
PASSPORT (ID CARD FOR EU APPLIC	ANTS)
Copy of passport	
PROVA DOCUMENTO TEST APPLICATION DELPHI.pdf	DELETE

			HI	GH SCH	IOOL D	IPLOMA		
Type of High School Diploma	Total number of education years	Nationality	Granted	Final grade	Date	PDF High School Diploma	PDF Grades transcript obtained in the last entire attended school year	
SCIENCES SCHOOL	12	ARGENTINA	NO				PROVA DOCUMENTO TEST APPLICATION DELPHI.pdf	DELETE

ENGLISH LANGUAGE CERTIFICATE								
Certificate name	Date	Copy of certification						
ielts	26/06/2019	PROVA DOCUMENTO TEST APPLICATION DELPHI.pdf	DELETE					

CURRICULUM VITAE	
Curriculum	
PROVA DOCUMENTO TEST APPLICATION DELPHI.pdf	DELETE



STEP 19 of 32:

Click Next to proceed with your application



UNIVERSITÀ DEGLI STUDI DI ROMA TOR VERGATA
Area Studenti Application to programmes taught in english:
Select the non-compulsory documents that you intend to fill in / upload:
RequirementsYESNOADDITIONAL TITLESOImage: Comparison of the second secon
BACK NEXT

STEP 20 of 32 :

- If you wish to upload additional documents select YES and continue
- Alternatively, select NO and click Next to proceed with your application



LOGOUT AREA STUDENTI



APPLICATION TO PROGRAMMES TAUGHT IN ENGLISH:

Choose NEXT to continue or BACK to add other optional requirements choosing YES in the menu proposed

Student Record:



STEP 21 of 32 :

Click Next to proceed with your application



LOGOUT AREA STUDENTI



APPLICATION TO PROGRAMMES TAUGHT IN ENGLISH: HOW DID YOU FIND US?

STUDYPORTALS

EDUCATIONAL FAIR IN YOUR COUNTRY

PRESENTATION (PLEASE WRITE HERE WHERE IT TOOK PLACE)

O PORTE APERTE AT TOR VERGATA

FACEBOOK

GOOGLE

○ MYCAMP

O I PREVIOUSLY ATTENDED A COURSE AT THE UNIVERSITY OF TOR VERGATA

O PROFESSOR AT TOR VERGATA

O STUDENT AT TOR VERGATA

AGENT (PLEASE WRITE THE NAME OF THE AGENCY)

OTHER (PLEASE SPECIFY)

BACK NEXT

STEP 22 of 32 :

Complete accordingly



LOGOUT AREA STUDENTI

CHECK CAREFULLY THAT ALL ENTERED DATA IS CORRECT.

IF CORRECT, CLICK THE BUTTON "CONFIRM DISPLAYED INFORMATION" TO COMPLETE THE REGISTRATION. WAIT FOR THE PROCEDURE TO END WITHOUT PRESSING ANY ADDITIONAL KEYS!

IF INCORRECT CLICK "BACK" TO CORRECT.

Facolty/School: FACOLTA' DI INGEGNERIA			
Course: ENGINEERING SCIENCES			
Personal Information			
Fiscal Code: DOEJNA01D67Z600C			
Name and Surname: JANE DOE			
Date of Birth: 27/04/2001			
Country of Birth: ARGENTINA			
City of Birth: BUENOS AIRES			
E-Mail: jane.doe@gmail.com			
Mobile Number: 01234564789			
Skype Account:			
Permanent Address			
Address: CALLE LEON DE IRAETA 23			
Town: ARGENTINA - BUENOS AIRES			
Province: EE			
Zip Code: 25896			
Telephone Number:			
Current Address			
Address: CALLE LEON DE IRAETA 23			
Town: ARGENTINA - BUENOS AIRES			
Province: EE			
Zip Code: 25896			
Telephone Number:			
Self-Certification			
Nationality: ARGENTINA			
With Disability (equal to or greater than 66%): NO			
Declared Titles			
CURRICULUM VITAE			
ENGLISH LANGUAGE CERTIFICATE			
HIGH SCHOOL DIPLOMA			
PASSPORT (ID CARD FOR EU APPLICANTS)			

STEP 23 of 32 :

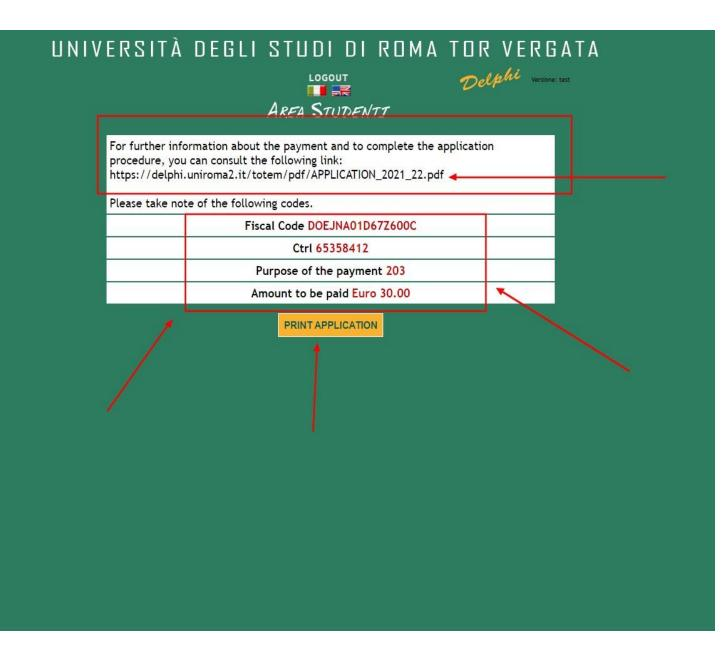
DOUBLE CHECK ALL SECTIONS

SPELLING MISTAKES AND ANY MINOR INACCURACIES WILL DETERMINE THE AUTOMATIC DELETION OF YOUR APPLICATION

Click Confirm displayed information to continue



BACK CONFIRM DISPLAYED INFORMATION



STEP 24 of 32 :

- Download PDF file with your application receipt and a recap of your information
- MAKE A NOTE AND KEEP
 YOUR FISCAL CODE AND
 CTRL SAFE. YOU WILL NEED
 YOUR FISCAL CODE AND
 CTRL TO ACCESS THE
 PLATFORM LATER ON
- Click Print Application to continue



≡ stampa.pdf

靈

3

U	NIVERSITA' DE	GLI STUDI DI ROMA "TOR APPLICATION	VERGATA
	ACADE	MIC YEAR 2021/2022	
THE UNDERSIGNED Last name DOE	#	First name	
Last name	Date of birth 27/04/2001	First name	Provi EE
Last name DOE Nationality	Date of birth 27/04/2001	First name JANE Country and Town of birth	
Last name DOE Nationality ARGENTINA PERMANENT RESIDENCE Address	Date of birth 27/04/2001	First name JANE Country and Town of birth ARGENTINA - BUENOS AIRES Country and Town	EE

The candidate declares - upon his/her responsibility - to be completely aware of sanctions for any false declarations. Moreover, the above declared qualifications will be evaluated in order to partecipate in the entrance test (if foreseen) or to enroll in the program of ENGINEERING SCIENCES (course code:K73) in the FACULTY OF ENGINEERING

- to belong to the following category: CANDIDATO RICHIEDENTE VISTO CON TITOLO DI STUDIO EUROPEO E/O EXTRA-EUROPEO

This is how your application receipt will look like

±

ē

-



LOGOUT AREA STUDENTI Delphi Versione: test

For further information about the payment and to complete the application procedure, you can consult the following link: https://delphi.uniroma2.it/totem/pdf/APPLICATION_2021_22.pdf

Please take note of the following codes.

Fiscal Code DOEJNA01D67Z600C

Ctrl 65358412

Purpose of the payment 203

Amount to be paid Euro 30.00

PRINT APPLICATION

STEP 26 of 32 :

Click Logout to end your procedure

➢ Now move on to the payment of the € 30 application fee



TOR VERGATA



PagoPA: Public Administration ePayment System

The regulations relating to payments to the Public Administration oblige public administrations, including Universities, to receive relevant payments through the system called PagoPA promoted by the Agency for Digital Italy (AGID) of the Presidency of the Council of Ministers (www.governo.it).

PagoPA is an electronic payment system designed to make any payment to the Public Administration easier, safer and more transparent. PagoPA payment can be carried out through various channels (credit card, at bank branches, tobacco stores, etc.).



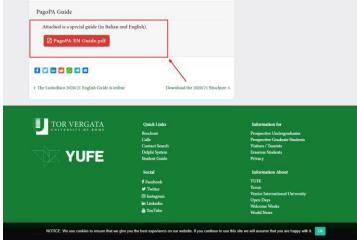
Student will receive a payment notification at the end of the normal immatriculation / enrollment / subsequent installments / competitions / access tests.

The PagoPA notice contains the Payment Notice Code, the QR Code and the Interbank Code (CBILL circuit) that allow you to pay easily.

PagoPa allows you to make the payment through a plurality of channels, physical or online.



- Once the PagoPA notice has been obtained, it is possible to pay with different methods:
- online with a credit card by connecting to the site http://utov.it/pagopa · via PAgoPA's APP IO if you have SPID credentials
- via home / mobile banking through CBILL circuit or members of the PagoPA system
- · at all bank branches or ATMs that allow you to pay through the CBILL circuit or members of the PagoPA system
- in Sisal / Lottomatica ticket offices
- · it is not possible to pay the PagoPA bulletin at the Poste Italiane counters



STEP 27 of 32 :

- \succ To make the payment read the instructions available at: https://en.uniroma2.it/news/pagopa-public- administration-epayment-system/
- Download the PDF guide at the bottom of the page and follow the instructions







identifies a potential biomarker

Italian Website

News & Events Welcom

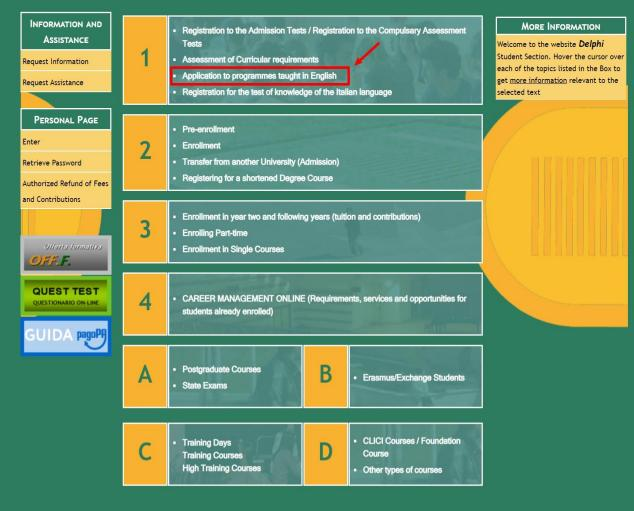
Frasmusa Student Trainceshin

ernational Research

Consortium Call 2020/21

Homepage Teacher Section Student Section 🔲 🔜 Delphi

AREA STUDENTI



STEP 28 of 32 :

To conclude your application

access Delphi again: <u>https://delphi.uniroma2.it/tot</u> <u>em/jsp/homeStudenti.jsp?lan</u> <u>guage=EN</u>

Click on section 1 Application to programmes taught in English



Homepage Teacher Section Student Section 💷 😹 Delphi

AREA STUDENTI

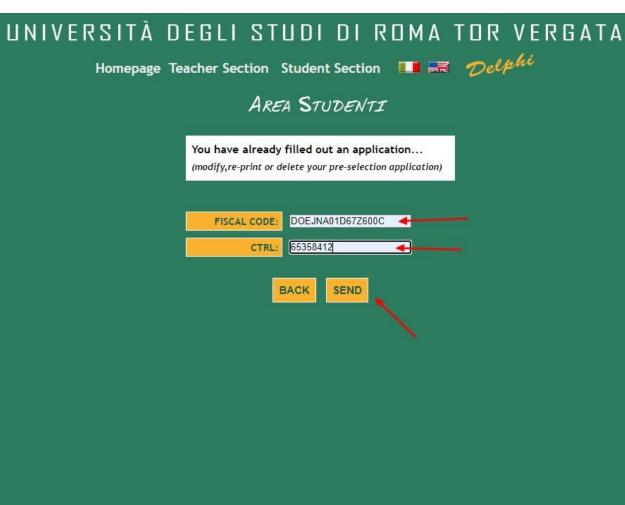
APPLICATION TO PROGRAMMES TAUGHT IN ENGLISH

a	Start application procedures	MORE INFORMATION Application procedure for admission to Bachelor and Master programmes taught in English
b	You have already filled out an application	In order to be assessed by a committee of the University of Rome Tor Vergata, applicants have to: fill in the form with their personal data, upload the required documents and after the payment, validate application . After being accepted:
с	Find Ctrl	 All applicants holding a non-Italian Degree must apply for a "Declaration of Value" at the Italian Embassy/Consulate in the count in which the Degree was issued or apply for the "Statement of Comparability" at CIMEA Non-EU students living abroad, are also requested to submit a pre- enrollment application to the Italian Embassy/Consulate in their country of residence

STEP 29 of 32 :

Select option b You have already filled out an application





STEP 30 of 32 :

Enter your Fiscal Code and CTRL

Click Send



Homepage Teacher Section Student Section 💷 🚟 Delphi

AREA STUDENTI

ASSESSMENT			
AY 2021/2022 K73 - ENGINEERING SCIENCE			
BACHELOR'S DEGREE	>		
 Delete pre-selection app Modify pre-selection app 			
 Request validation 	•		
 Re-print pre-selection ap 	plication		

STEP 31 of 32 :

> Select Request Validation



LOGOUT



AREA STUDENTI

CONFIRM APPLICATION FOR ASSESSMENT

Having paid with pagoPa does not require the auth code insertion, please leave the space blank and click on CONFIRM PAGOPA

AUTH CODE:		
PAYMENT DATE (DD/MM/YYYY):		
COURSE:	ENGINEERING SCIENCES	
PURPOSE:	203	
AMOUNT:	30.00	

I undersigned under my responsibility, aware that falsified acts and false declarations are punished under the Penal Code and special laws in this matter (Article 76 of D.P.R. 445 dated December 28th 2000)



STEP 32 of 32 :

Click Confirm PAGOPA

> PLEASE NOTE: after confirming your payment you will not be allowed to modify your application



END OF PROCEDURE

Best of luck with your application!

We look forward to reading it.

